\*All sizes are available in General Shale's Normandy color to easily match our available Hardscape Outdoor Kits.

\*\*All dimensions are modular (3-5/8", 7-5/8", 15-5/8", etc.)

Garden walls and landscape piers built on raised patio. Landscape stones can also be used in outdoor kitchens as seen above.

General Shale Landscape Stones are available in a wide variety of shapes and sizes, and can be used in a great variety of landscaping and garden projects. Yard and planting boarders, landscape piers, and garden walls are just a few projects that can add beauty to your outdoor space. The stones are light weight; enabling the average "do-it-yourselfer" to assemble projects. Projects are easily assembled using landscape adhesive or thin-set.

#### **Appearance and Sizes**

Landscape stones are tumbled to give a "weathered" and more natural appearance\*. The following sizes\*\* are available:

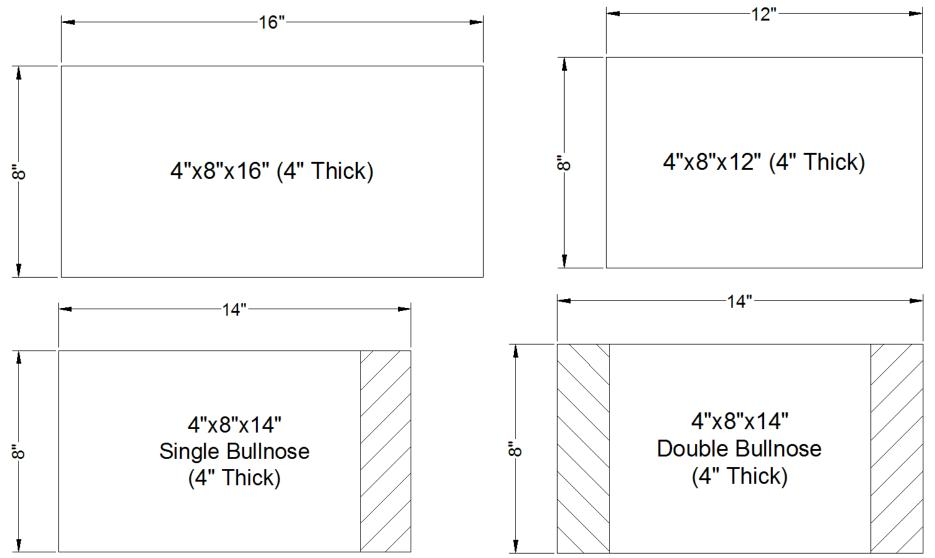
- 4"X8"X8"
- 4"X8"X12"
- 4"X8"X16"
- 4"X4"X16"
- 4"X8"X8" Single Round Nose
- 4"X8"X8" Corner Round Nose
- 4"X8"X14" Single Round Nose
- 4"X8"X14" Double Round Nose
- 4"X8"X16" Single Round Nose
- 4"X8"X16" Double Round Nose





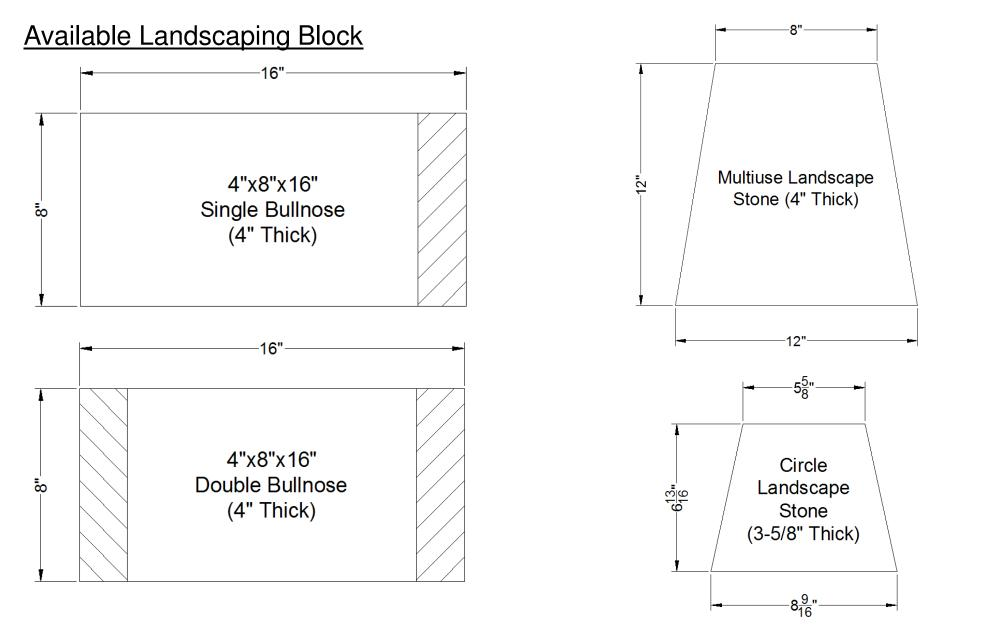


### Available Landscaping Block





*Decorative Garden Walls* Landscape Stones





Decorative Garden Walls Landscape Stones

### Garden / Patio Walls



# Garden Walls

Short walls and columns can be built to surround garden spaces, or make beautiful landscape focal points.

(Shown with General Shale Brick Chips as landscaping cover.)

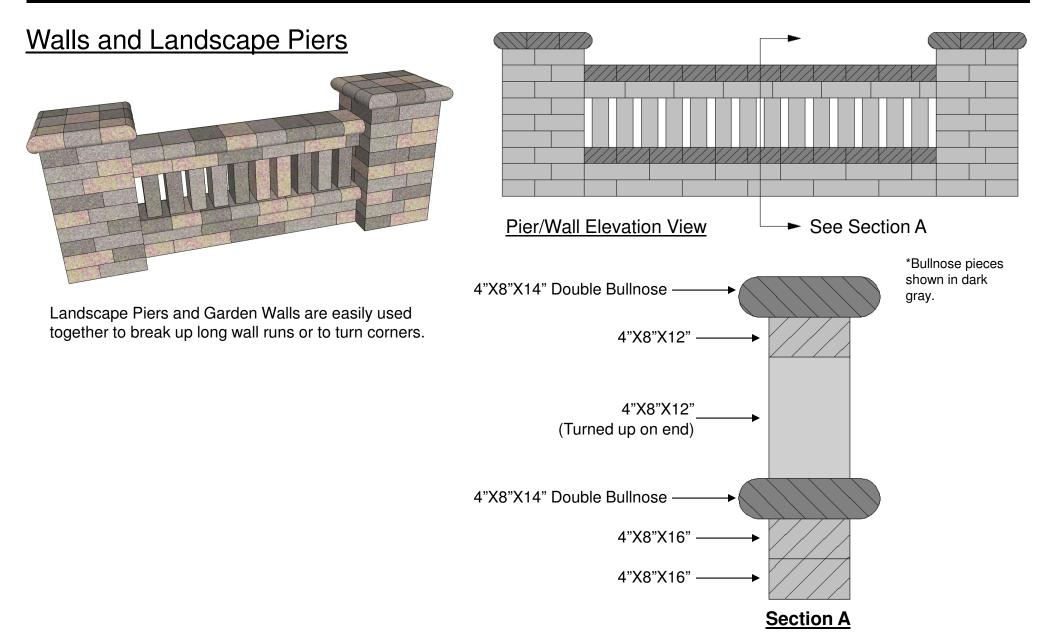
# Patio Walls

Short walls and columns work well to help section off patio areas and add safety to elevated patios.

(Shown with General Shale Pathway Pavers and FPR-100 Hardscape Outdoor Kit.)



Decorative Garden Walls Landscape Stones



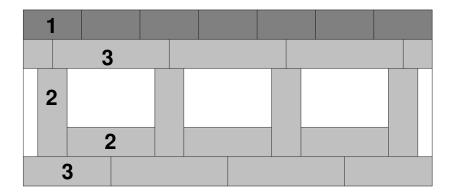


## Wall Patterns

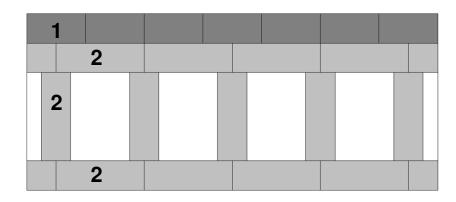
Many different wall patterns can be created from landscape stones. Here are just a few ideas; use the chart below to determine what size stones are used in the following sample patterns:

- 1 4"X8"X14" Double Bullnose
- 2-4"X8"X12"
- **3**-4"X8"X16"

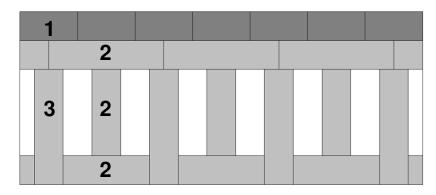
\*Bullnose pieces shown in dark gray.



Sample 1



Sample 2



Sample 3



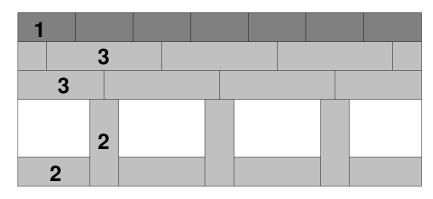
## Wall Patterns Cont'd.

As you can see, many variations can be created by taking a pattern and repeating in through the length of the wall.

Use the chart below to determine what size stones are used in the following sample patterns:

- 1 4"X8"X14" Double Bullnose
- **2** 4"X8"X12"
- **3** 4"X8"X16"

\*Bullnose pieces shown in dark gray.



Sample 4

