

SEE WHAT WE'RE UP TO!

















1-800-414-4661 generalshale.com

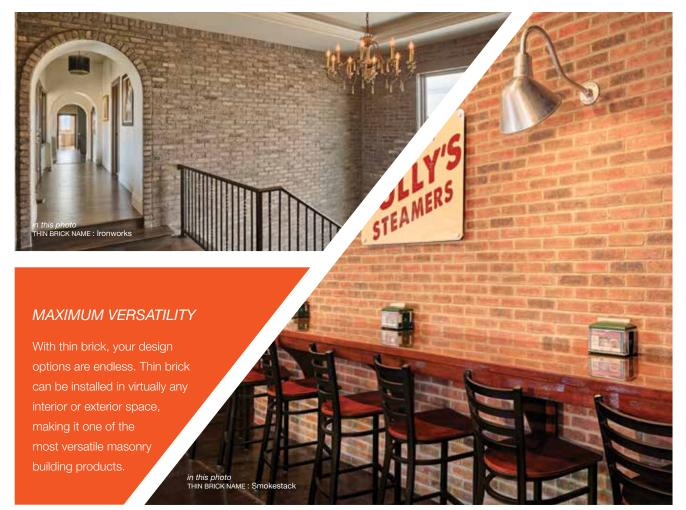



Copyright © 2017 General Shale, Inc. The photos in this brochure are intended to represent general color range and texture. Precise color fidelity is difficult to obtain in print. Color selection should be made from product samples.

## OLD BRICK ORIGINALS™ THIN BRICK

INSTALLS EVERYWHERE. CHANGES EVERYTHING.









## **OLD BRICK ORIGINALS**™ THIN BRICK



Carriagehouse



Englishpub

Standard Colors



Peppermill



Towerbridge



Cigarfactory



Frenchquarter



Schoolhouse



Townsquare



Cityhall



Ironworks




Smokestack



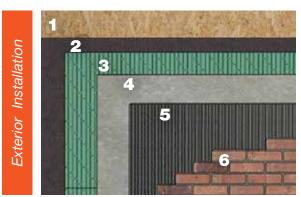
Trainstation





## PREFERRED INSTALLATION METHODS

The General Shale preferred method of exterior installation is a drainage system with polymer modified mortar.



- 1. Sheathing
- 2. Weather Barrier
- 3. Drainage Medium
- 4. Cement Board
- 5. Thinset
- 6. Thin Brick & Pointing Mortar





- 1. Drywall or Cement Board
- 2. Thin-set Mortar or Adhesive\*
- 3. Thin Brick & Pointing Mortar

\*Non-sagging adhesive recommended. Visit our website for more thin brick installation details.

Product availability may vary by geographic location. Please visit your local General Shale retail location or contact your local General Shale representative for product availability. Please visit www.GeneralShale.com to find the location nearest you.