At-Grade Design Ideas

Simply stone.

The appearance of masonry rising directly from grade can be a desirable design element for many designers. At Arriscraft, we value both masonry beauty and integrity for the life of your building.

Learn how to maintain aesthetics and durability by employing common sense precautions to effectively prevent moisture from adjacent elements wicking into the masonry at grade.



P.O. Box 3190, 875 Speedsville Road Cambridge, Ontario, Canada N3H 4S8

1-800-265-8123 solutions@arriscraft.com

www.arriscraft.com

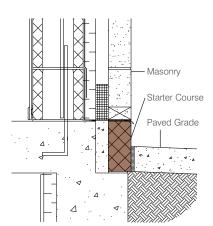


At-Grade Design Ideas to Maintain Aesthetics and Performance

Incorporate a Starter Course

Installing a starter course of Adair® dolomite or Regency Stone will maintain the aesthetic integrity of the masonry. These products are suited for use at grade.





Adair[®] Limestone starter course

Raise Masonry

Raising the masonry above grade will prevent moisture sources from coming into direct contact with the masonry.

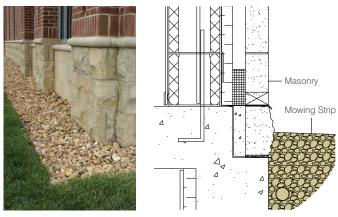


Paved Grade

Masonry raised above grade

Incorporate a Mowing Strip

Incorporating a mowing strip of clear draining granular material will protect against moisture accumulation by allowing a clear path for moisture drainage away from the masonry.

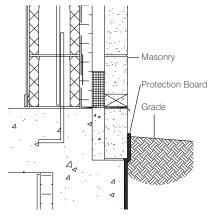


Mowing strip application

Protect Masonry with Moisture-impervious Protection Board

Incorporating a protection board that is moistureimpervious will protect the masonry from saturation. This method is virtually invisible.





Moisture-impervious material

