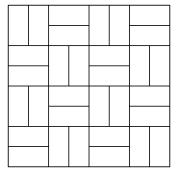





www.GeneralShale.com This photo sample is intended to represent general color range and texture. Precise color fidelity is difficult to obtain in print. Brick selection should be made from product samples.

CL-PSS 0405-0313

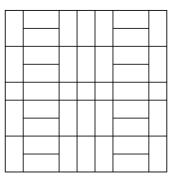





Henning Bond



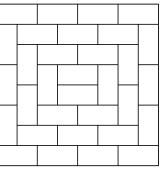
Flemish Bond



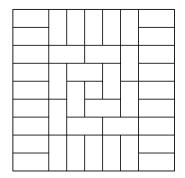
Lake Bond*



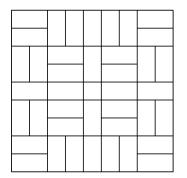
Grist Bond*

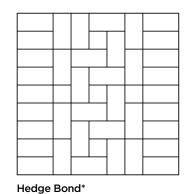


Aztec Bond

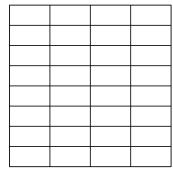


Double Rose Bond*






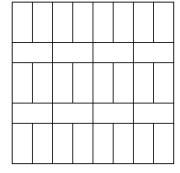
Garden Bond*



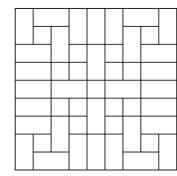
Stack Bond



Charleston Bond



Cabin Bond



Harbor Bond*



CLAY PAVER PATTERNS

www.GeneralShale.com *These patterns are based on a 36" square. All others are based on a 32" square.