Shadow Stone®

Long and linear with a crisp finish, our Shadow Stone[®] delivers a simple elegance. The versatile ledgestone style is equally striking in a cozy traditional design, or when used as a focal point for high style contemporary architecture.










800.265.8123 | arriscraft.com

Building Stone









Building Stone




PRO TIP:

Create unique new looks with versatile Shadow Stone[®]. Do you want a sleeker, longer look? Use only the two smaller units (SHA22 and SHA50). On the other hand, you can bulk up the look by adding the bold Edge Rock EDG102.










800.265.8123 | arriscraft.com



Building Stone

Shadow Stone [®] is comprised of a combination of three sizes and features seven colors:	
SHA/UL22	2-5/16" H x 23-5/8" L x 3-5/8" (±1/4") D
SHA/UL50	5" H x 31 5/8" L x 3 1/4" (±1/4") D
SHA75S	7 5/8″ H x 23 5/8″ L x 3 3/8″ (±1/4″) D





800.265.8123 | arriscraft.com